








EliteCrete® Exposed is created when a thin layer of sand and cement paste is washed off the top of wet concrete to reveal the natural colour, shape and feel of the aggregates.




Milbrae EliteCrete® decorative concrete range offers a unique set of colour and texture combinations to compliment any building or landscape setting.























## **EliteCrete®** Ordering Checklist

and the second s
Supplying plant: e.g. Griffith
Delivery address and lead: km from plant
Project type: e.g. house, industrial shed, driveway
EliteCrete® product: Exposed or Custom
Volume required: in cubic metres
Required date and time
Required delivery rate: cubic metres per hour
Any special product needs: e.g. accelerator, fibres or superplasticizer
Any special performance needs: e.g. non-slip or solid tyre traffic
Testing requirement: e.g. slump, compressive strength
Placement method: e.g. pump, kibble, wheelbarrow or chute
Finishing method: hand or laser screed, machine or ride on trowel

## Notes:

unstable ground

Detailed advice regarding concrete mix design and strength selection including proper placement, slab curing techniques and sealing is available at <a href="https://www.ccaa.com.au">www.ccaa.com.au</a>

☐ Site Access: e.g. narrow gate, steep road, powerlines, crossings or

☐ Traffic Control: necessary if unloading while on public roads

☐ Customer & payment method: account name or card number

☐ Price: delivered per cubic metre including GST

Addition of extra water increases the water/cement ratio in the mix and thus weakens the concrete.

Safety data sheets for **EliteCrete®** products are available at <u>milbrae.com.au</u>



Proudly using 100% renewable electricity across our fixed quarries and concrete plants.

Switching to renewable electricity is part of Milbrae's Social Responsibility and Sustainability Policy. This switch has dramatically reduced Milbrae's overall environmental impact.



Head Office 609 Colinroobie Rd Leeton NSW 2705

Tel 02 6953 4401 Eng 1800 423 456

Email enquiries@milbrae.com.au

Web www.milbrae.com.au

Find us on:

milbraequarries

milbraequarries







EliteCrete® Custom mixes allow Milbrae customers an opportunity to design and individualise their own exposed or polished concrete mix; the options are almost as wide as your imagination.

You can personally design Milbrae **EliteCrete® Custom** mixes to compliment the features of your home, office or show room.







Additional materials such as coloured glass, glow-in-the dark aggregate and other decorative or structural additives can be added in consultation with local Milbrae Managers. Polished Concrete also available – Contact your local Milbrae Manager for more information.







Milbrae EliteCrete® is made using naturally occurring materials which typically vary in colour, shape, texture, size and may contain organic matter. The final appearance of any EliteCrete® product is also significantly influenced by the concreters' placement techniques and workmanship. The addition of coloured oxides, concrete polishing and exposure techniques and workmanship also impact significantly on finished appearance. For these reasons Milbrae online and site samples are only indicative of the appearance and finish that is likely to be achieved. Milbrae do not guarantee the finished product will match the samples provided.